

Code	Project	Release						
	-	_	TEOUNIOA					
ST08	A50-A	D	TECHNICA	L DATASHEET				
ABSOLUTE MAGNETIC SCALE GVS 219								
GENERAL FEATURES								
 Magnetic scale with direct reading of the absolute position. Particularly suitable for synchronized press brakes. High-speed SSI - BiSS C (unidirectional) serial interface. Reader head guided by a self-aligned and self-cleaning sliding carriage with spring system. Resolutions up to 1 µm. Reading without contact. 								
 Measuring length Adjustable cable o SYMMETRIC med Various possibilitie Option: 1 Vpp ana 	hutput. hanical mounting of application, v log signal.	vith double-effect j						
MECHANICAL AND ELECTRICAL CHARACTERISTICS								
MECHANICAL			Cod. GVS	219				
 Rugged and heavy PROFILE, made of anodized aluminium. Dimensions 55x28 mm. Elastic COUPLING for misalignment compensation and self-correction of mechanical hysteresis. SEALING LIPS for the protection of the magnetic band, made of special elastomer resistant to oil and wearing. Special self-blocking profile. CARRIAGE guided by ball bearings with gothic arch profile sliding on tempered and grinded guides, to guarantee the system accuracy and the absence of wearing. 			Measuring support Pole pitch	plastoferrite on stainless steel tape 2+2 mm				
			Linear thermal expansion coefficient					
			Incremental signal	sine wave 1 Vpp (optional)				
 Die-cast TIE ROD, with ni Absolute MAGNETIC BAN 			Resolution 1 Vpp	up to 1 µm *				
Elastomeric GASKETS which allow to reproduce the full protection in			Signal period	2 mm				
Mechanical joints (in case of disassembling).Adjustable CABLE output.			Repeatability	± 1 increment				
 Various possibilities of ap GV-PB adapter guarantee 			Serial interface	SSI - BiSS C (unidirectional)				
Full possibility to disassemble and reassemble the scale. Possibility of direct service.			Resolution absolute measure	500 - 100 - 50 - 10 - 5 - 1 µm				
	<u>.</u>		Accuracy grade	± 15 µm **				
 ELECTRICAL Option: A and B 1 Vpp ou (electrical). Serial protocol SSI - BiSS 		displacement of 90°	Measuring length ML in mm	170, 220, 270, 320, 370, 420, 470, 520, 570, 620, 720, 30000 mm _{MAX} (in modular version)				
Reading through positioning sensor based on magneto resistance, with			Max. traversing speed	60 m/min				
AMR effect (Magnetic Ani • CABLE:	sotropy).		Max. acceleration	20 m/s ²				
 Shielded twisted pair fo The cable is suitable fo 			Required moving force	≤ 1.5 N				
SERIAL OUTPUT VERSION	N		Vibration resistance (EN 60068-2-6)	100 m/s ² [55 ÷ 2000 Hz]				
 - 6-wire shielded cable Ø = 7 mm, PVC external sheath, with low friction coefficient, oil resistant. 			Shock resistance (EN 60068-2-27)	150 m/s ² [11 ms]				
 Conductors section: po The cable's bending rate 		•	Protection class (EN 60529)	IP 64 standard IP 67 pressurized				
ANALOG + SERIAL OUTPU	JT VERSION		Operating temperature	0 °C ÷ 50 °C				
 10-wire shielded cable Conductors section: po 			Storage temperature	-20 °C ÷ 70 °C				
The cable's bending radius should not be lower than 80 mm.			Relative humidity	20% ÷ 80% (not condensed)				
SIGNALS			Reading block sliding	without contact				
+ V		rown	Power supply	5 ÷ 28 Vdc ± 5%				
0 V	V	Vhite	Current consumption	150 mA _{MAX} (with R = 120 Ω) 5 Vdc 100 mA _{MAX} (with R = 1200 Ω) 24 Vdc				
CK		reen	Max. cable length	20 m ***				
CK D		ellow Pink	Electrical connections	see related table				
		Grey	Electrical protections	inversion of polarity and short circuits				
SCH		hield	Weight	900 g + 1850 g/m				
0011			-					

* **

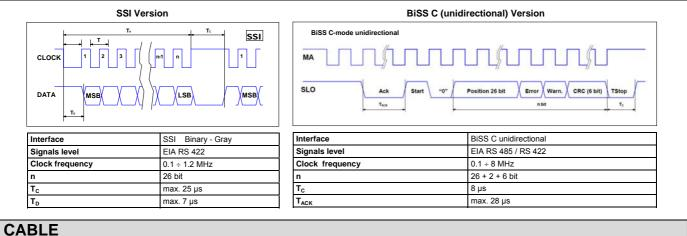
Depending on CNC division factor. The declared accuracy grade of \pm X μm is referred to a measuring length of 1 m.

**** Ensuring the required power supply voltage to the transducer, the maximum cable length can be extended to 50 m.

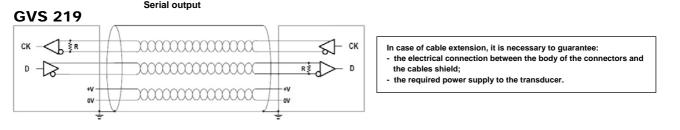


Code	Project	Release	
ST08	A50-A	D	TECHNICAL DATASHEET

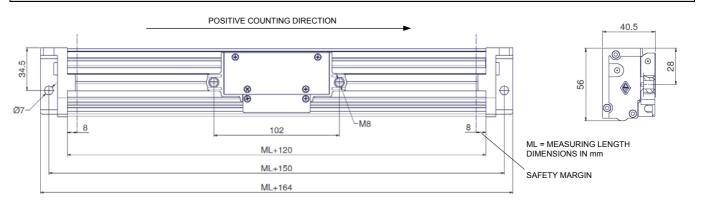
OUTPUT SIGNALS



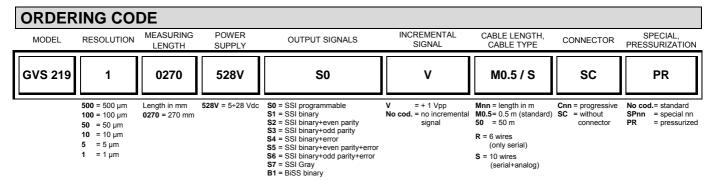
VADEE



DIMENSIONS



GV-PB adapter provided for the interchangeability with scale mod. PBS-HR.



Example Caracter ABSOLUTE MAGNETIC SCALE GVS 219 1 0270 528V S0 V M0.5/S SC PR